COMPASS

May 2023

# Randolph Market Insights

# Randolph

MAY 2023

UNDER CONTRACT UNITS SOLD \$681K \$660K \$675K 29 \$665K 23 Median Median Total Average Total Average Properties Price Price Properties Price Price -9% -13% -13% -21% -15% -13% Decrease From Decrease From Decrease From Decrease From Decrease From Decrease From May 2022 May 2022 May 2022 May 2022 May 2022 May 2022

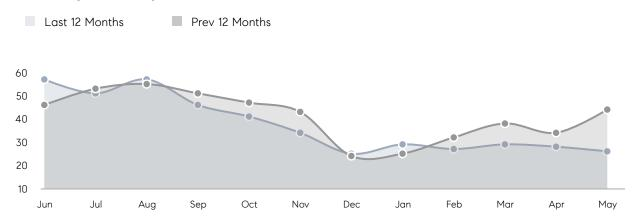
### **Property Statistics**

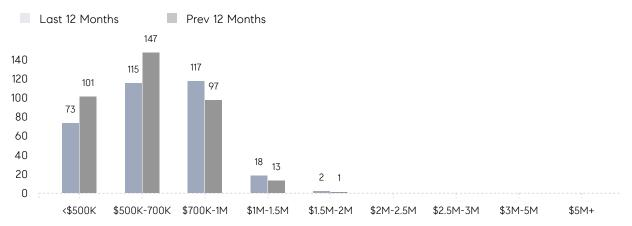
	23	23	0%
OF ASKING PRICE			0/0
	106%	107%	
VERAGE SOLD PRICE	\$660,332	\$775,776	-14.9%
OF CONTRACTS	29	32	-9.4%
EW LISTINGS	32	46	-30%
/ERAGE DOM	26	24	8%
OF ASKING PRICE	105%	107%	
VERAGE SOLD PRICE	\$690,146	\$789,867	-13%
OF CONTRACTS	24	29	-17%
EW LISTINGS	27	45	-40%
/ERAGE DOM	11	15	-27%
OF ASKING PRICE	109%	107%	
VERAGE SOLD PRICE	\$553,000	\$585,558	-6%
OF CONTRACTS	5	3	67%
EW LISTINGS	5	1	400%
	OF CONTRACTS W LISTINGS ERAGE DOM OF ASKING PRICE ERAGE SOLD PRICE OF CONTRACTS W LISTINGS ERAGE DOM OF ASKING PRICE ERAGE SOLD PRICE OF CONTRACTS	OF CONTRACTS29W LISTINGS32ERAGE DOM26OF ASKING PRICE105%ERAGE SOLD PRICE\$690,146OF CONTRACTS24W LISTINGS27ERAGE DOM11OF ASKING PRICE109%ERAGE SOLD PRICE\$553,000OF CONTRACTS5	OF CONTRACTS2932w LISTINGS3246ERAGE DOM2624OF ASKING PRICE105%107%ERAGE SOLD PRICE\$690,146\$789,867OF CONTRACTS2429w LISTINGS2745ERAGE DOM1115OF ASKING PRICE109%107%ERAGE SOLD PRICE\$553,000\$585,558OF CONTRACTS53

# Randolph

MAY 2023

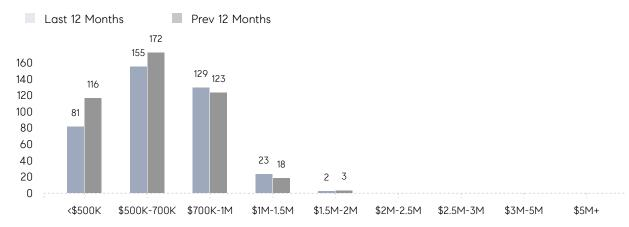
#### Monthly Inventory





#### Contracts By Price Range

#### Listings By Price Range



COMPASS

 $\sim$   $\sim$   $\sim$   $\sim$   $\sim$ / / / / / / / //// | | | | | / ------

Compass makes no representations or warranties, express or implied, with respect to future market conditions or prices of residential product at the time the subject property or any competitive property is complete and ready for occupancy or with respect to any report, study, finding, recommendation or other information provided by Compass herein. Moreover, no warranty, express or implied, is made or should be assumed regarding the accuracy, adequacy, completeness, legality, reliability, merchantability or fitness for a particular purpose of any information, in part or whole, contained herein. All material is presented with the understanding that Compass shall not be deemed to provide legal, accounting or other professional services. This is not intended to solicit the purchase or sale of any property. Any and all such warranties are hereby expressly disclaimed. Equal Housing Opportunity.

© Compass. All Rights Reserved. This information may not be copied, used or distributed without Compass' consent.